

The Miami-Dade County, Florida Juvenile Justice Model

Innovative Community-Based Strategies that Work Albany, New York October 29, 2009



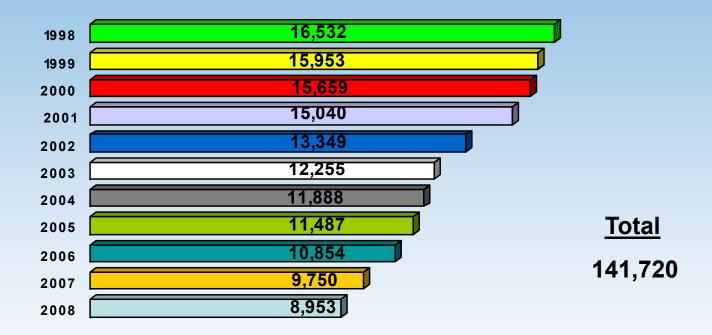
Presented by: Wansley Walters, Director Miami-Dade County Juvenile Services Department

Overview of Accomplishments (1998-2008)

- Reduced juvenile arrests by 46% (from 16,532 in 1998 to 8,953 in 2008)
- Reduced the number of re-offenders by 80%
 1998- 67% of arrested juveniles were repeat offenders
 2008- 27% of arrested juveniles were repeat offenders
- Reduced juvenile detention population from 300 a day to approximately 100 per day
- Generate a \$33 million dollar gross systemic savings each year, and a \$20.2 million dollar net savings each year

MIAMI-DADE

Total Arrests 1998 - 2008



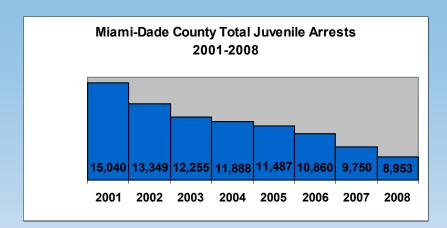
Data Source: Miami-Dade Juvenile Services Department/Data Warehouse All reported statistics are subject to a 2% margin of error.

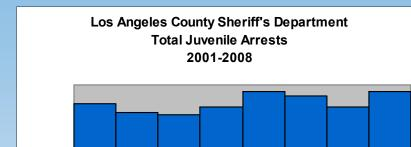


National Juvenile Arrests

Miami-Dade Juvenile Services Department

.





2001-2008 -40%

2001-2008 +7%

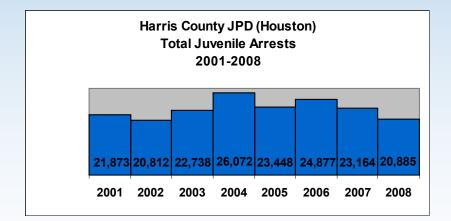
2002 2003 2004

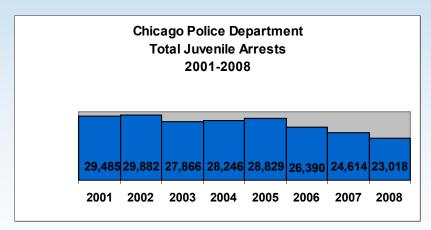
2001

11,887 | 11,213 | 11,066 | 11,624 | 12,761 | 12,458 | 11,624 | 12,743

2005 2006 2007

2008





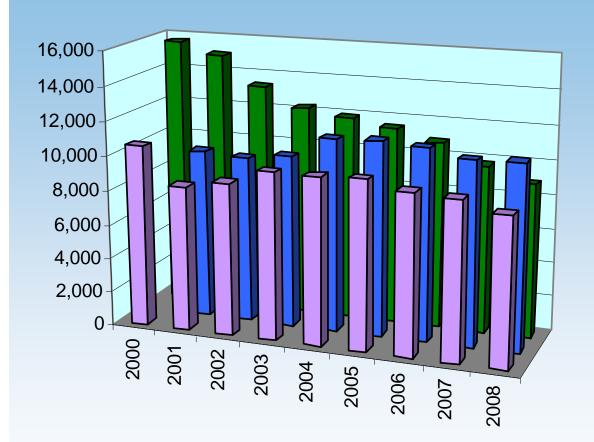
2001-2008 -5%

2001-2008 -22%



In-State Juvenile Arrests

Miami-Dade Juvenile Services Department



- •While Statewide Arrests decreased 3% between SFY 02-06, Miami-Dade County arrests decreased almost 23% during the same time period.
- •Miami-Dade County population increased 6.6% from 2000-2006 while juvenile arrests decreased 18.6% in the same period.

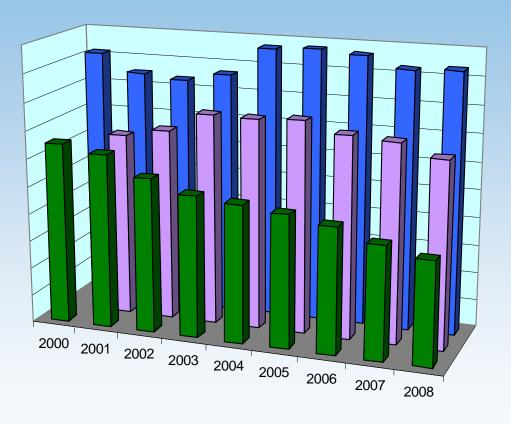
□ Orlando JAC □ Hillsborough County
■ Miami-Dade County



In-State Juvenile Arrests-Adjusted for Population

Miami-Dade Juvenile Services Department

.



Population

2006 Census Estimate Orlando- 1,287,545 Hillsborough- 1,157,738 Miami-Dade- 2,402,208

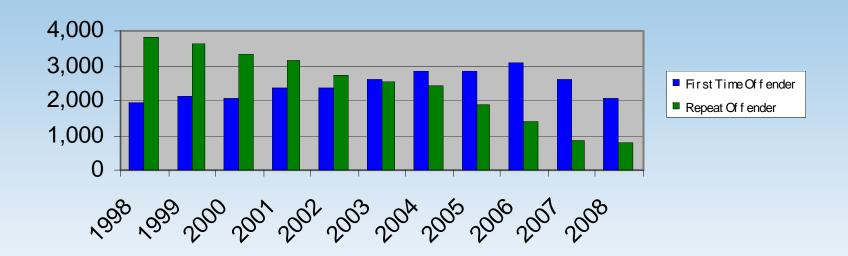
■ Miami-Dade County JAC

Orlando JAC

■ Hillsborough County JAC (Tampa)



Offender Type 1998-2008

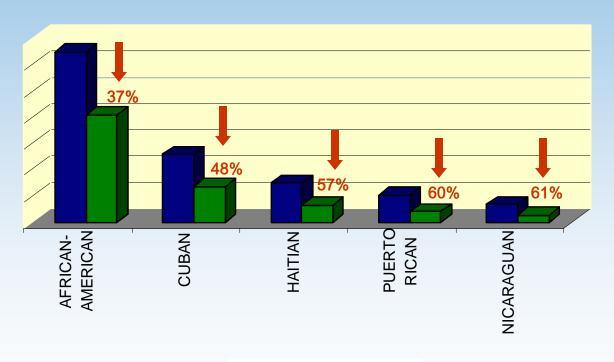


Repeat Offenders \pmes 80% from 1998-2008

- 1998- 67% of arrested juveniles were repeat offenders
- 2008- 27% of arrested juveniles were repeat offenders



Juvenile Arrest Reduction Top 5 Ethnicities 1998, 2008



■ 1998 **■** 2008



Young Offenders Process Miami-Dade Juvenile Services Department

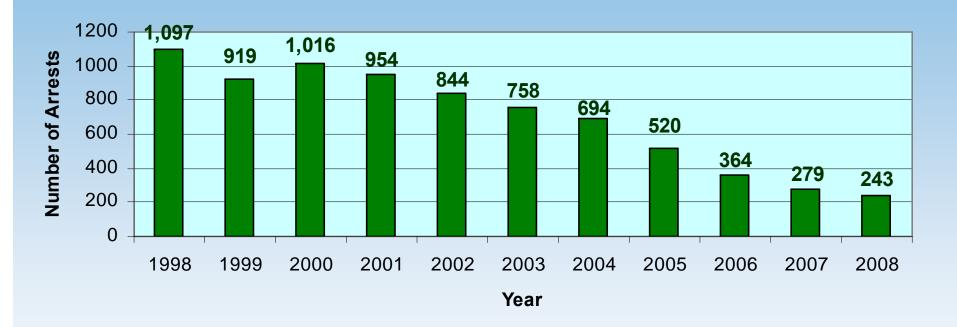
The process is customized for children 12 and under-

- Implemented Special Protocols for children 12 and under
 - Work with police to prevent arrests by offering services instead of arrests.
- Provide Age Appropriate, Gender-Specific, Evidence Based Assessments for children 12 and under to identify their specific needs and risks.
- Work with the child, parent(s), and/or family to address the child's individual needs.

Prevent Arrests for Children



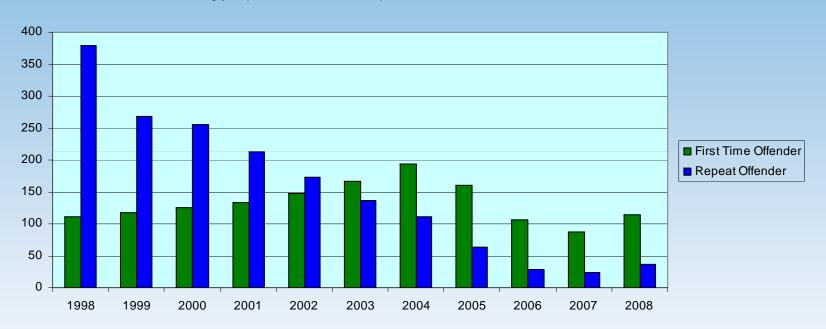
Total Arrests- Children 12 and Under



- •78% reduction in arrests between 1998-2008
- •82% reduction in individual children arrested



Offender Type (of total Juveniles)- Children 12 and under



Repeat Offenders

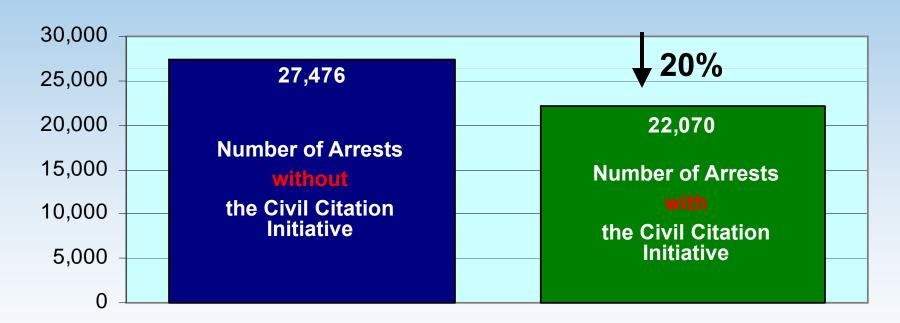
• Juveniles 12 and Under- ↓91% from 1998-2008



- Represents a true systemic prevention model- Allows troubled youth to attain complete and targeted treatment services outside of the systems that currently exist and without the shame of a criminal record.
- <u>Protects personal information</u>- Prevents entry of personal information into criminal databases which may be released even if the record is sealed or expunged.
- Addresses disproportionate minority contact- Over 95% of participants are minorities.
- Reduces Arrests- 3% Recidivism (April 2007 July 2008)
- Cost Savings-
 - Intake and Screening process time reduced by over 60%.
 - Paperwork significantly reduced, resulting in savings of time and money.
 - Court fees are eliminated because no court appearance is required.

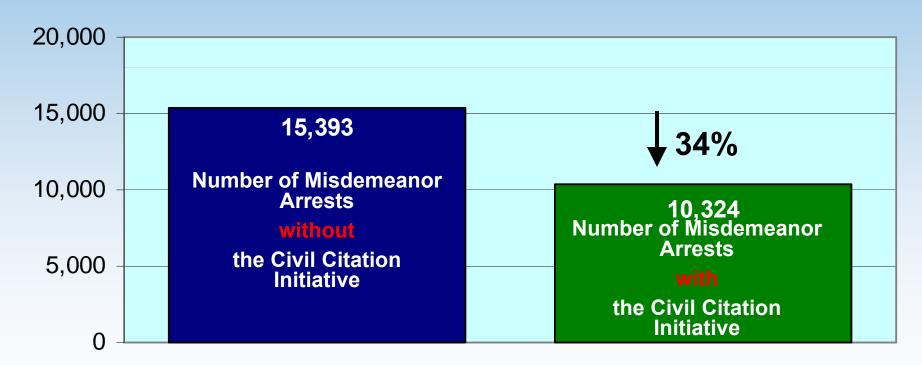


Total Juvenile Arrests (April 2007-August 2009)





Total Juvenile Misdemeanors (April 2007-September 2009)





Miami-Dade Juvenile Services Department

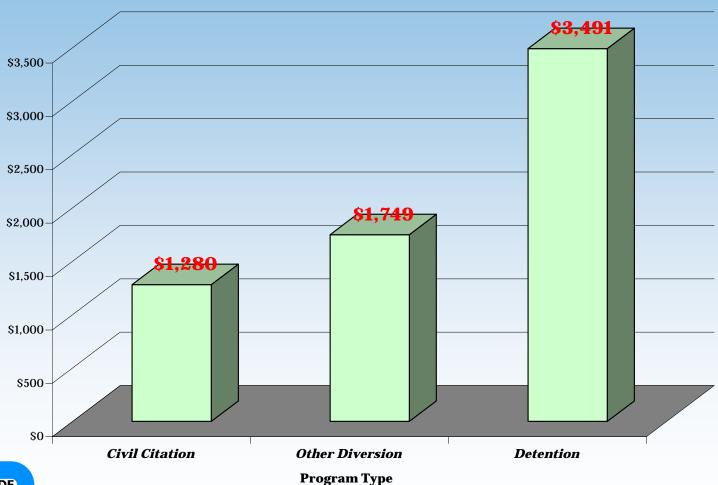
JSD's Financial Impact to the Juvenile Justice Community

	Miami-Dade County	Municipalities within Miami-Dade	State of Florida	Total
Total Gross Savings	\$6,683,046	\$2,274,539	\$24,122,212	\$33,079,797
Total Offsetting Costs	\$9,720,678	-	\$3,063,431	\$12,784,109
Total Annual Net Savings	(\$3,037,632)	\$2,274,539	\$21,058,781	\$20,295,688

Miami-Dade Juvenile Services Department

Pre-Dispositional Cost per Juvenile by Program Type

*Includes Juvenile Services Department processing cost and detention billings only; excludes youth who are ineligible for diversion programs but are not detained





Miami-Dade Juvenile Services Department

